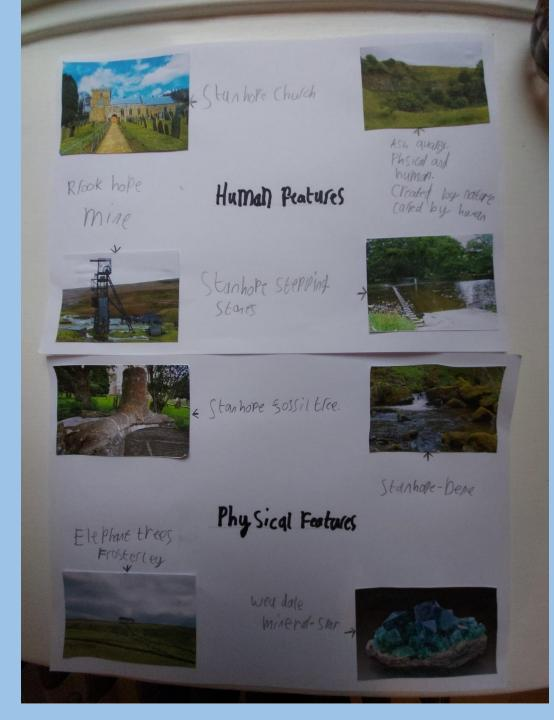


## W/C 15.01.21 Seesaw Highlights.

Class 3


### Geography

Chester did a fantastic pair of posters showing the human and physical features of Stanhope and the local area.



#### Art

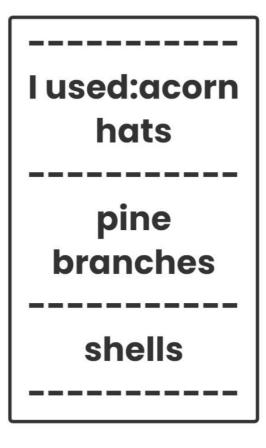
Jack went out and collected some natural resources for his piece of Andy Goldsworthy inspired natural art.



Page 2 of 2

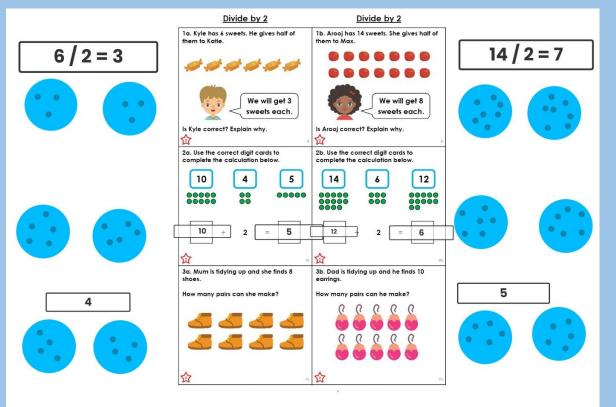
Andy Goldsworthy

visit twinkl.com



#### Maths

# The children have had to learn to complete their Maths tasks in different ways. How quickly they have adapted to doing this on Seesaw is amazing.



| Divide by 2   | Divide by 2   |
|---|---|
| 4a. Emma has 18 pieces of chocolate.<br>She gives half of them to Mike.                     | 4b. Lia has 22 pieces of chocolate. She<br>gives half of them to Joe.                     |
|   |   |
| We will get 8 pieces each.  | Joe will get<br>11 pieces.  |
| Is Emma correct? Explain why.<br>She's wrong because 18 divided into 2<br>is 9 pieces each. | Is Lia correct? Explain why.<br>She's correct because half of 22 makes<br>11 pieces each. |
| 5a. Use the digit cards to make 4 divisi<br>calculations.                                   | on 5b. Use the digit cards to make 4 division<br>calculations.                            |
| 10 16 40  | 24 6 2  |
| 5 20 8  | 4 12 8  |
| 10 ÷ 2 = 5  | 24 ÷ 2 = 12   |
| 合   | 15  |
| 6a. Dad is tidying up and he finds 16 socks.  | 6b. Sam is tidying up and she finds 24 socks.   |
| How many pairs can he make? 8   | How many pairs can she make? 12   |
|   |   |
| He finds 6 more socks. Can he still mak   |   |
| Yes he can now make 11 pairs.   | Pairs? Yes she can still make 8 pairs.  |

Lily


Jake

#### Character Development

The children designed posters about how to use Seesaw safely and appropriately.



Amina



#### Aarohi